

Richard E. Miller

2023-2024 Family Survey Fall 2023

> Report created by Panorama E

Summary

Topic Description	Results	Comparison	
A cademic preparation	99%	96%	Washington Elementary School District
District Climate	90%	89%	Washington Elementary School District
Parentengagement	98%	97%	Washington Elementary School District
Safety and behavior	92%	85%	Washington Elementary School District
School Fit Families' perceptions of how well a school matches their child's developmental needs.	97%	96%	Washington Elementary School District
School operations	97%	91%	Washington Elementary School District

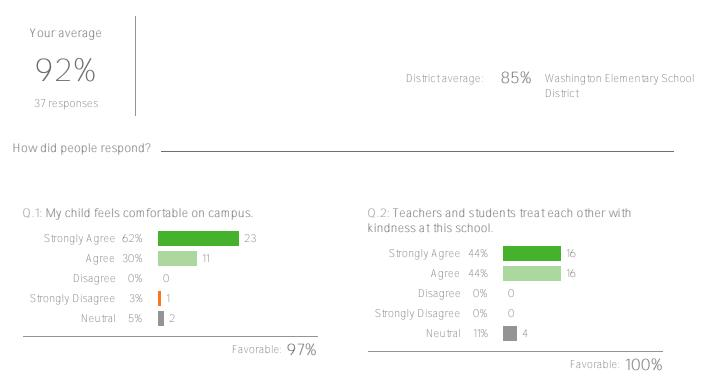
Social Awareness

How well stu

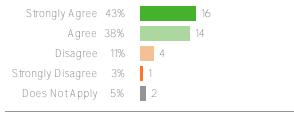
Parentengagement

Your average

Safety and behavior



 ${\tt Q.3:}$ My child was not insulted, teased or harassed at this school.



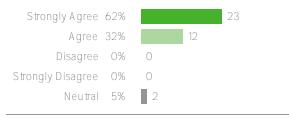
Favorable: 86%

 ${\tt Q.4:}$ If my child was insulted or harassed at this school it was related to:



Favorable: 75%

Q.5: I am kept informed about my child's behavior.



Favorable: 100%

School Fit

Your average

School operations

Your average



District average: 91% Washington Elementary School District

How did people respond?

Favorable: 90%

Social Awareness

Your average



District average: 96% Washington Elementary School District

How did people respond?

Q.1: Adu

Favorable: 100%

Student support

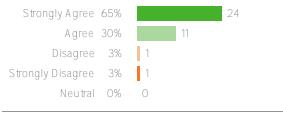
Stly3 8 ê°

Favorable: 100%

Supportive Relationships

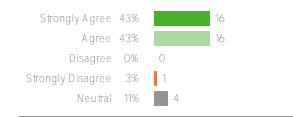


Q.1: The school staff are available to talk to me.



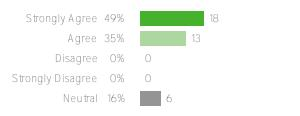


Q.2: The principal or assistant principal is courteous and listens to my concerns.



Favorable: 97%

Q.3: The principal or assistant principal responds to my concerns in a professional manner, whether or not he or she agrees with my views.



Favorable: 100%



Background Questions

How did people respond?

Q.1: What is your child's race or ethnicity?

